Parent Portal for Lunch Accounts and Fees

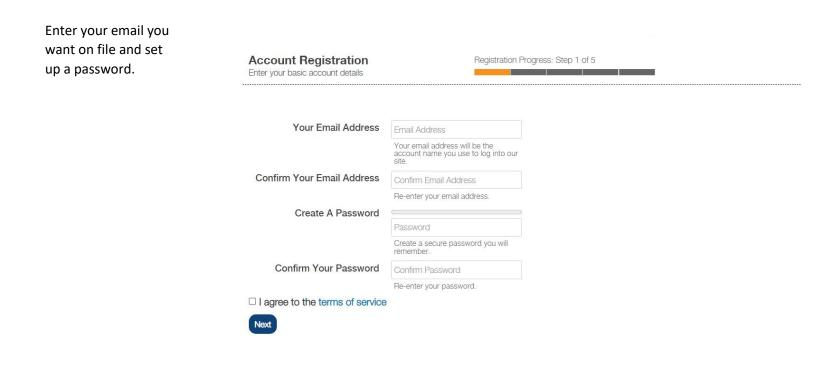


Username

Password

Choose the "Click here to begin our setup process"

Jsemame	Don't have an account yet?
This is typically your email address.	Olicie hare to have our acture process
Password	Click here to begin our setup process
Frouble logging in! Login Assistance	



Enter your					
contact	Account Registration		Registration Progress: Step 2 of 5		
information for	Add additional account information				
your profile.					
	Fielde marked with a * are required.				
	First Name*				
	Last Name*				
	Primary Phone*				
	Phone Type*	○ Mobile Phone ○ Home Phone ○ Work Phone			
	Address 1*				
	Address 2				
	City*				
	Country*	United States and Minor Outlyin	ng 🗸		
	State*	Please select state or province!	~		
	Zip*				
	Next				
Your email will have a code that	Account Re	gistration	Registration Progress: Step 3 of 5		
was sent to you, please enter this.	Confirm your email				
	We have sent a confirmation code to your email! Please open this email and copy the code into the form below. If you do not complete this step now you will have 30 days to confirm your email or your account will be temporarily disabled. Not seeing any email? Please try resending it. If you still do not see the email, please call 800-934-2621, Monday through Friday, 8:00 a.m to 5:00 p.m. Central Time or email us at techsupport@wordwareinc.com Confirmation Code				
(Email notification)	Next Skip this	step			
Welcome to SmartSchoolK12! (External) >	Inbox ×				

smartschoolk12@wordwareinc.com to me •

Welcome to your new Wordware account!

Your requested activation code is 13107

Please enter this on the login page

All the best, Wordware Choose the "No, I do not have a key"

Account Registration

Add a student or family member

Registration Progress: Step 4 of 5

Yes, I have a key: If you already have a student/any students enrolled in the school a Registration Key has been created and has been sent to you already. Select this option and enter the Registration Key. The system will automatically create your Family (household) Account and connect student Member Profiles.

No, I do not have a key: Take me to more options for finding or creating an account.





Enter your payment information. This will allow you to deposit money to food service or pay fees assigned.

Account Registration

Registration Progress: Step 5 of 5

Add your primary funding source

We highly recommend setting up a funding source now. You will be able to use this funding source on any of the SmartSchoolK12 applications. SmartSchoolK12 does not store your credit card or bank account number, we only store a tokenized reference to your account that can be used through our secured gateway.

Please enter credit card information:
First Name:
Last Name:
Address:
City:
]
State:
AZ 🗸
Zipcode:
Card Number
Card Number
Expiration Date
MM/YYYY
Card Code
CW

CANCEL

RESET

SAVE

Skip this step

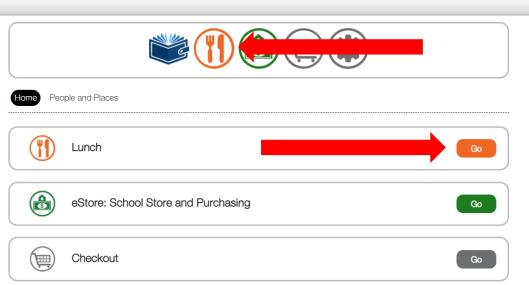
step for now if you would like and enter it later.

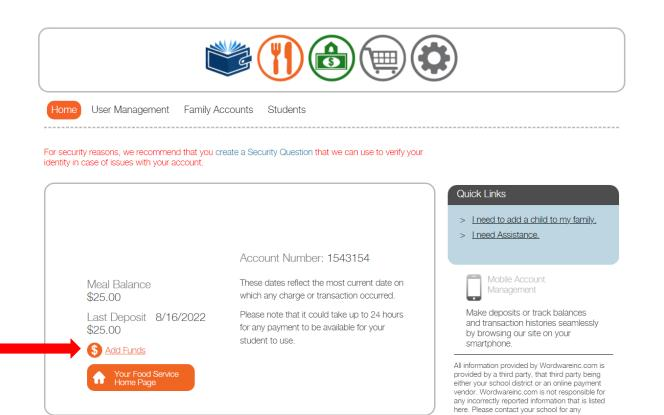
You can skip this

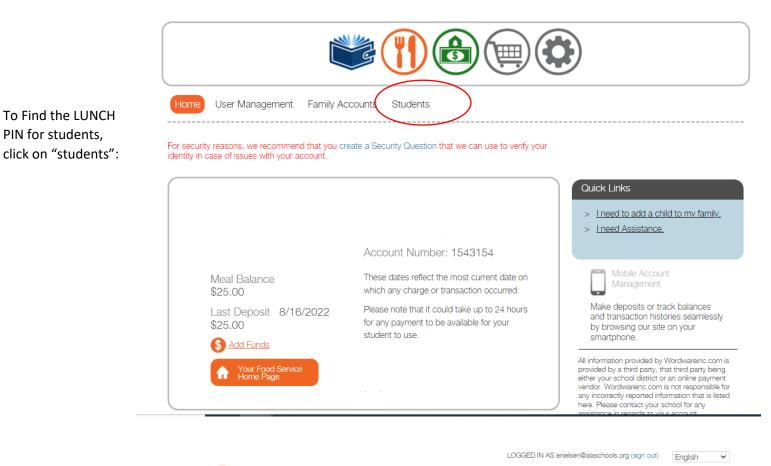
You are now registered! You can add money or look up your Lunch Pin Number.



To add money to your account or see the balance, click on the "Food Icon" or Click GO for the Lunch option.







The Lunch Pin will allow transactions on the account during lunch.

K-6 (Or K-8 schools): The school will also have lunch cards the kids will have at lunch time with this information. However, they can always use their pin number too.

Food Service Home User Management Family Accounts Name Hide 👔 School Meal Balance Harry Potter K-8 \$25 Student Acct. Number Grade S Add Funds 5 3136739 Date of Birth Student ID Show Transactions 2008-08-01 1000 I unch ID Customize Student Settings 1767

7-12 Campuses:

Students will receive school IDs later that will have this number/barcode. Until then, please memorize your lunch pin.